

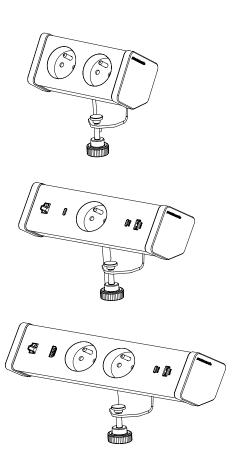
EDGE is an ergonomic panel that is made of steel and the key advantage is easy installation on the edge of the desk with no drilling. There are 3 different sizes of the panel available in black or white colour. Socket is always part of every variant of the panel.

EDGE XS is the smallest variant that is produced in two variants - with 2 sockets or with 1 socket and USB-C/A charaina.

EDGE S always has at least 1 socket and then connector

field, USB-C/A charging or other sockets.

EDGE M contains a minimum of 2 sockets and other fields can be filled by a connector field, USB-C/A charging or other sockets. For purposes of the traning rooms, we've produced variant with 2 sockets and 2 USB-C/A charging – in this case, one panel covers connectivity for 2 users.



XS

DIMENSIONS	WEIGHT	MAX. AMOUNT OF SOCKETS	CONNECTOR FIELD	USB-C+USB-A CHARGING
130 × 90 × 72 mm	980 g	2	αžl	~
180 × 90 × 72 mm	1100 g	3	až 2	~
230 × 90 × 72 mm	1220 g	3	až 2	~

by panconnect.

SIZE XS



White



NUMBER OF SOCKETS:



1-2















US

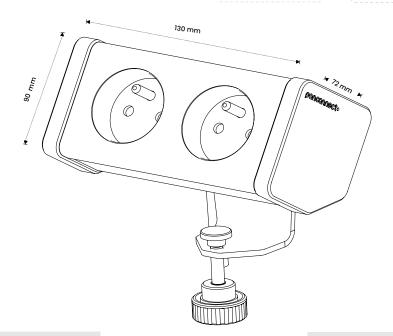
UK

UN

СН



980 g





VARIANTS





1 × socket USB-C/A

2 × sockets

POWER CABLES

POWER PLUG

WAGO miniWINSTA







WIELAND

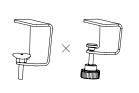
GST18

cable with standard plug type a cable length 1,9 to 4,9m) not available for all standards

25 cm longpigtail cable with WINSTA mini plug 2+PE wiring | 10A

25 cm long pigtail cable withGST18i3 plug 2+PE wiring | 10A

WHAT IS INCLUDED IN THE PACKAGE?



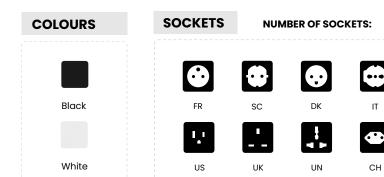


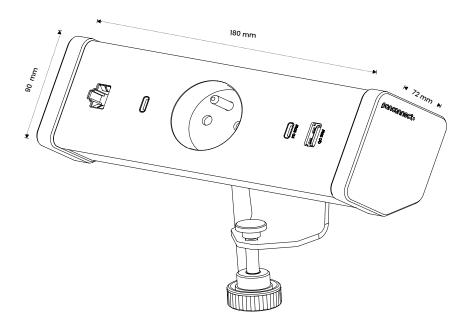
1 × chosen desk mount

1 × panel with chosen power cables

by panconnect.

SIZE S



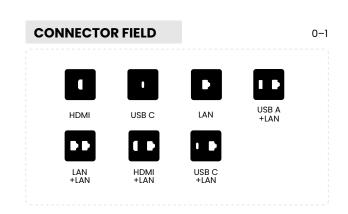





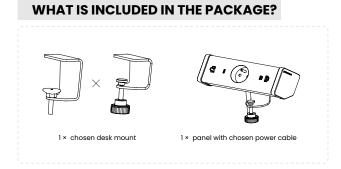
ĝ

1100 g

1-3



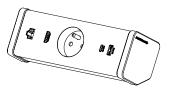




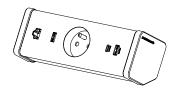
by panconnect•

SIZE S

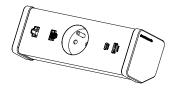
VARIANTS



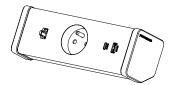
1x 230V, USB C/A HDMI, LAN Cat6A



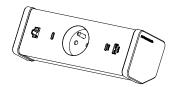
1x 230V, USB C/A USB-A, LAN Cat6A



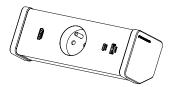
1x 230V, USB C/A 2x LAN Cat6A



1x 230V, USB C/A LAN Cat6A



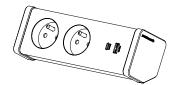
1x 230V, USB C/A USB-C, LAN Cat6A



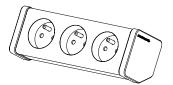
1x 230V, USB C/A HDMI



1x 230V, USB C/A USB-C



2x 230V, USB C/A



3x 230V

by panconnect.

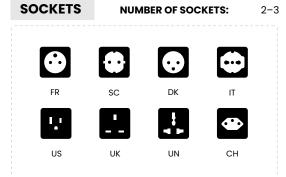
SIZE M

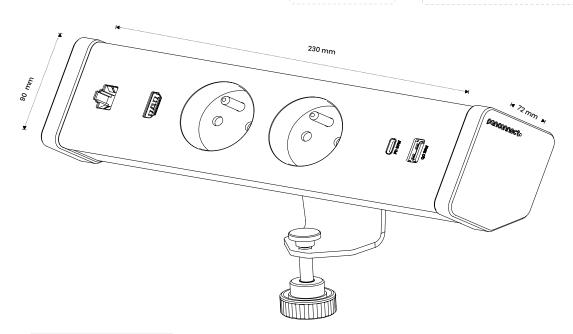
VARIANTY PANELU



White



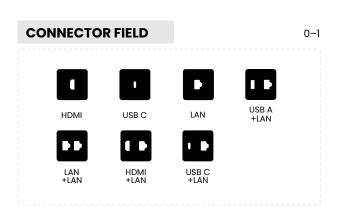





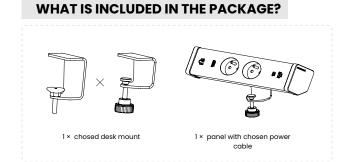


ĝ

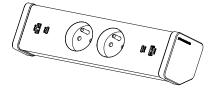
1220 g

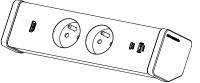


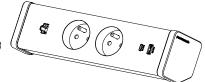




by panconnect.








2x 230V, 2x USB C/A

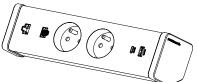
2x 230V, USB C/A HDMI 2x 230V, USB C/A LAN Cat6A

SIZE M

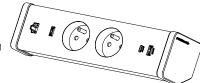
VARIANTS



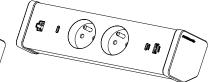
2x 230V, USB C/A LAN Cat6A, HDMI



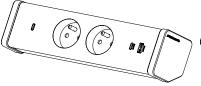
2x 230V, USB C/A 2x LAN Cat6A



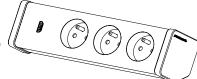
2x 230V, USB C/A LAN Cat6A, USB-A



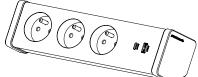
2x 230V, USB C/A LAN Cat6A, USB-C



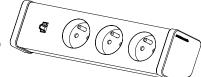
2x 230V, 2x USB C/A USB-C



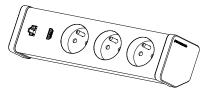
3x 230V, HDMI



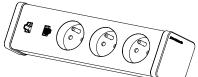
3x 230V, USB C/A



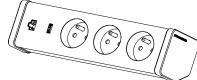
3x 230V, LAN Cat6A



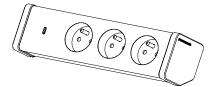
3x 230V, LAN Cat6A, HDMI



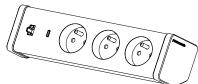
3x 230V, 2x LAN Cat6a



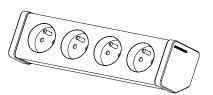
3x 230V, LAN Cat6a, USB-A



3x 230V, USB-C



3x 230V, LAN Cat6a, USB-C



4x 230V,

SAFETY & RECYCLATION



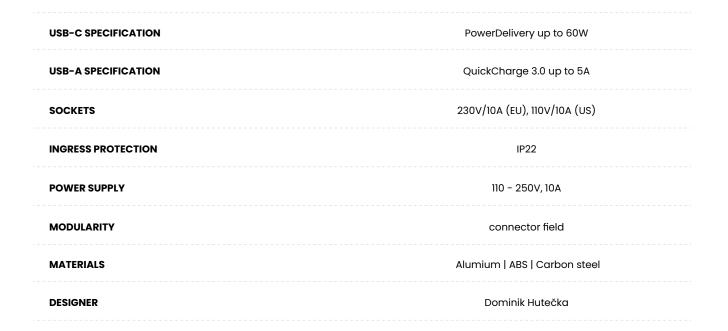
PANCONNECT declares that panel EDGE complies with Low voltage directive 2014/35/EC and EMC directive 2014/30/EU. Testing has been made according to EN 50491-5-1:2010 and EN 50491-5-2:2010 standards.



All products from PANCONNECT are intended for upgrade or recyclation in accordance with the company's policy.

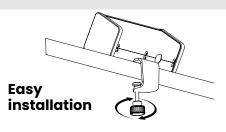


Before the disposal of this panel comes up, please verify if this product can or cannot be upgraded or overhauled. If it's not possible, kindly arrange the disposal in accordance with valid EU directives. This product belongs to WASTE ELECTRICAL AND ELECTRONIC EQUIPMENT (WEEE) category so the disposal is possible only in accordance with this WEEE Directive 2012/19/EU. It cannot be part of the municipal waste. For more information please check www.asekol.cz | info@asekol.cz



INSTALLATION MANUAL







2 MOUNT TYPES BASED ON THE DESK MOUNT A

10-25 mm **MOUNT B** 25-45 mm

Tools: Hex key (if fixed variant selected)

01| Place the panel on the edge of the desk

02| Fasten the panel to the desk using a selected screw.

03 Tighten the screws (if you've chosen fixed variant, then use hex key) and plug the panel in.

Designed & manufactured in Brno, Czech Republic.
PANCONNECT s.r.o. | Olomoucká 51, Brno | Czech Republic
www.panconnect.eu | support@panconnect.eu

panconnect.